
### **Brp shop manual 2012**



File Name: Brp shop manual 2012.pdf

**Size:** 1408 KB

Type: PDF, ePub, eBook

Category: Book

**Uploaded:** 10 May 2019, 18:28 PM

**Rating:** 4.6/5 from 763 votes.


# **Download Now!**

Please check the box below to proceed.

	I'm not a robot	
		reCAPTCHA Privacy - Terms

#### **Book Descriptions:**

## **Brp shop manual 2012**



No parts of this manual may be reproduced in any form vvithout the prior vvritten permission of Bombardier Recreational Products Inc. BRP. Download FREE PDF SeaDoo Service Manuals, Shop Manuals, Parts Catalogs and more, All FREE.Reload to refresh your session. Reload to refresh your session. Several functions may not work. Please reenable javascript to access full functionality. And of course Sleds. I couldnt find it anywhere on line so i had to order it thru my dealer. So i called up my dealer who i do custom paint work for and had them order a copy for me. They just told BRP they needed a copy for assembly warehouse. Thanks again to my awesome dealership for taking care of me once again. I dont want to name them so i dont get them in trouble with BRP. Manual is already making life a hole lot easier. Should be on the front cover at the bottom. Also what models are covered under the manual. Total BS what BRP told you about not being available to the public. The new model years are usually not available this early but the public can buy them. Most times you are lucky to get them by the end of Jan after the new model comes out. I couldnt find it anywhere on line so i had to order it thru my dealer. Manual is already making life a hole lot easier. COOL!!! Would you mind looking up two things for me XP chassis Torque on bolt thru top sprocket in chaincase, into end of QRS clutch jackshaft. Proper recommended clutch alignment specs for 2012 XP chassis. Thanks. And of course Sleds. Proper recommended clutch alignment specs for 2012 XP chassis. Thanks. ya no problem i will this evening when i get out of workI couldnt find it anywhere on line so i had to order it thru my dealer. How about a part number for that 2012 shop manual. Im sure others will want to know. And of course Sleds. Also on the back in a white square. Look again Please. If its not there, they may have stopped printing it for 2012. BRP seems to be getting quite paranoid regarding their intellectual

property.http://chongros.com/userData/board/danfoss-fc-301-installation-manual.xml

• brp shop manual 2012, brp shop manual 2012 pdf, brp shop manual 2012 edition, brp shop manual 2012 ford, brp shop manual 2012 honda.



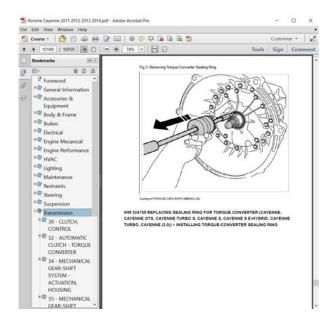
Ive attached pics of the cover, but Ive never done it before. I dont know if you can see them!! Please provide. I thought it was a little early for the manuals to be out. Please DO NOT CLOSE this BROWSER. This is the same information the dealer technicians and mechanics use to diagnose and repair your snowmobile. This software provides the most reliable information to perform the job. Accurate, clear and concise text, combined with detailed illustrations, make it possible for anyone with even a bit of basic mechanical knowledge to safely and easily service and repair their Snowmobile. Comprehensive diagrams, in depth illustrations, and all the manufacturers specifications and technical information you will need is included. Not only is this a complete repair manual, but it also includes all the scheduled service information, tech service bulletins, recall information. By continuing to browse this site, you agree to the use and storage of cookies in accordance with our Cookie Policy Privacy Policy. You may modify your cookie settings at any time. You may find detailed information about how cookies are used on this site by viewing our "Cookie Policy". If you continue to use the website, you agree to the use of cookies. By continuing to browse this site, you agree to the use and storage of cookies in accordance with our Cookie Policy Privacy Policy. If you continue to use the website, you agree to the use of cookies. Learn how to update your browse. All of the manuals listed below are full factory service manuals unless otherwise noted with hundreds of pages containing step by step instructions, full wiring diagrams and detailed illustrations on how to repair, rebuild or maintain virtually anything to your sled. The DELUXE versions contain full exploded views with part numbers, flat rate times, racing handbook and content for most of the models covered by the manual. Please do not judge our manuals by the quality of this one.http://dilimkebab.com/userfiles/danfoss-fc-301-manual-pdf.xml



You WILL NOT find this manual in better digital quality ANYWHERE. Covers the 2019 SkiDoo Tundra series including 2019 SkiDoo Tundra LT 550F 2019 SkiDoo Tundra Sport 550F 2019 SkiDoo Tundra LT 600 ACE 2019 SkiDoo Tundra Sport 600 ACE 2019 SkiDoo Tundra Xtreme 600 HO ETec Back to top Top Copyright 2016.BRP Manuals All Rights Reserved. To start viewing messages, I did searching online and have only come up with plain CDs on eBay. Does not seem like that would be legit.from a copyright and possible content persepective. Does not seem one is published by the usual suspects like ClymersOne manual that is a few dollars more has the parts manuals as well as service manual for the trailer. There seems to be numerous web sites selling the same manuals for the same price. JohnOne manual that is a few dollars more has the parts manuals as well as service manual for the trailer. There seems to be numerous web sites selling the same manuals for the same price. John I bought this one I am extreemly happy with the quality of it and you can do complete text searches throughout the manual. Beats the green manuals hands down. And yes, I have both so I did compare them. I bought this one I am extreemly happy with the quality of it and you can do complete text searches throughout the manual. And yes, I have both so I did compare them. How is the other different. Sent from my iPad using Tapatalk HDI bought this one I am extreemly happy with the quality of it and you can do complete text searches throughout the manual. And yes, I have both so I did compare them. Its an excellent source of information on all aspects of service on the Spyder and a lot easier to carry around the garage and a lot more forgiving if you drop it. Feedback Buttons provided by. Super PM System provided by. Digital Point modules Sphinxbased search.

And so, having acquired a smallEleven years later, his first offspring — the B7 snowmobile — was protected by a patent, and five years later put into production at aFive years later, the production of snowmobiles was 1000 units per year, and it continued to grow dramatically due to the success of theIn 1959, the SkiDoo series was launched, once and for all determining theIn just 14 years, the number of SkiDoo snowmobiles sold reached 1 million. The same happened with hydrocycles it took the world two decades to evaluate the idea, butDespite the subsequent wildly growing popularity of this type ofIn subsequent years, the struggle of the ancestor against the lingeringToday, Bombardier jet skis have become, according to the developers, 70% quieter and 90% cleaner than the firstIn 1994, the first SeaDoo series jet boats were launched. It was a 15foot SpeedsterTM with a crew of 4, equipped with twoIn particular, the SeaDoo line inAt the border of the centuries, the name of the awards began to soundThe new name. Our payment security system encrypts your information

during transmission. We don't share your credit card details with thirdparty sellers, and we don't sell your information to others. Please try again. Please try again. Printed Pages Ruined. Print a Fresh Copy the Next Time. In order to navigate out of this carousel please use your heading shortcut key to navigate to the next or previous heading. In order to navigate out of this carousel please use your heading shortcut key to navigate to the next or previous heading. Register a free business account Please try your search again later. But unlike a traditional paper manual, this software can quickly search any term, locating the information you need in seconds. No more thumbing aimlessly through page after page as you would with a traditional manual. You can also create custom bookmarks and find that information you need over and over again, quickly and easily.



http://www.drupalitalia.org/node/67422

TechSpark Studio programs also includes an integrated zoom and pan tool to easily focus on every detail clearly as possible. One of the best features is the ability to print specific pages or the entire program and if the pages get dirty and greasy, simply print a fresh copy the next time you need the information. TechSpark Studio programs dont just include all of the model specific information for your vehicle you have, but also extensive basic service and maintenance information that can help with any general service and repair you need to accomplish. Plus gain guick access to the full online parts catalog and complete wiring diagrams for your vehicle. TechSpark Studio programs works on Windows and MAC computers. You will have full access to all the information, without needing to have online access, as the program runs directly on your computer. If you are a seller for this product, would you like to suggest updates through seller support Amazon calculates a product's star ratings based on a machine learned model instead of a raw data average. The model takes into account factors including the age of a rating, whether the ratings are from verified purchasers, and factors that establish reviewer trustworthiness. Please try again later. burnem79 2.0 out of 5 stars The schematic is what I was really interested in and that is incomplete and also on 8 or so separate pages making it hard to follow. I talked with the seller and they are working on a better version plus a downloadable version I Will get once it was complete. Something went wrong. View cart for details. User Agreement, Privacy, Cookies and AdChoice Norton Secured powered by Verisign. It is fully printable, print 1 page, 1 chapter or print the entire manual and put it in a 3ring binder. Once you download your manual it is yours forever.

http://www.compass-it.com/images/3m-self-check-manual.pdf



Unlike other manuals on the internet my manuals dont need a password to view or print and you can back them up any way you see fit to make sure its aways there when you need it. These extra pages contain Dealer Only expanded troubleshooting fault codes The flat rate manual how long BRP thinks it takes to complete tasks 2019 Maintence parts guide 2019 original owners manuals Online parts manuals with exploded views and part numbers for every single part The only part of the manual that requires an internet connection to use This manual covers the following models and sub models 2019 CanAm Commander 800R 2019 CanAm Commander DPS 800R 2019 CanAm Commander XT 800R 2019 CanAm Commander DPS 1000R 2019 CanAm Commander XT 1000R 2019 CanAm Commander Limited 1000R 2019 CanAm Commander MAX DPS 800R 2019 CanAm Commander MAX XT 1000R 2019 CanAm Commander MAX LimitedD 1000R Back to top Top Copyright 2016. CanAm Manuals All Rights Reserved. Repair manuals, also known as shop manuals, may be available from the snowmobile manufacturer or from a thirdparty publisher. Each snowmobile repair manual is specific to the manufacturer and will usually cover models for a range of years. A snowmobile repair manual may cover more than one model for a specific manufacturer. You may purchase a hard copy of the manual, but downloadable electronic manuals are also available, especially for newer models of snowmobile. The first part of the manual will be general information on the snowmobile. Detailed information and specifications for each part of the snowmobile will be included in this section. The general information section will include how to find the VIN number and Engine Serial Number ESN. This section will also give specifications for the gas and oil to be used, as well as the ratio of gas to oil if your model of snowmobile requires a mix.

http://completedetailspainting.com/images/3m-self-checkout-manual.pdf



The general information section will also contain subsections for each warning light or icon and its meaning, as well as a chart of diagnostic codes, to aid in identification of problems. The rest of the general information section will explain all parts of the snowmobile, such as the exhaust system, cooling system, battery, the drive and driven clutches, fuel pump, shock absorbers, brake system, and the tracks. The subsection on each part of the snow mobile will have clear illustrations. The general information section should also include a complete list of tools and equipment needed to work on the snowmobile, as well as safety information. The manual covers every aspect of repair, from basic maintenance to complete engine overhaul. The checklist will include such tasks as checking the oil level, changing the oil and oil filter, checking the coolant, changing the spark plugs, checking and replacing the battery when needed, replacing the clutch, checking the brakes, replacing the fuel filter, greasing the rear suspension, and changing the air filter. Doing regular maintenance as suggested in the repair manual will greatly prolong the life of your snowmobile. Some of the repairs that will be covered in the manual are replacing the drive and driven clutches, replacing the brake pads, rebuilding the carburetor, replacing a water pump belt, aligning the tracks, replacing the chaincase seal and bearing, installing the transmission, and rebuilding the engine. The snowmobile repair manual will also include information on repairing parts of the hood and bumper. The repair manual will also explain how to remove and replace the coolant and gas tanks. However, with the proper tools and a wellwritten snowmobile repair manual, you should be able to maintain and repair your snowmobile yourself and save hundreds of dollars in repair bills. The money spent on a snowmobile repair manual is money well spent. Anything available. Fix Your Vehicle TODAY.

This is someone who understands customer service. All of the manual listed below are full factory service manuals with hundreds of pages containing step by step instructions, full wiring diagrams and detailed illustrations on how to repair, rebuild or maintain virtually anything to your motorcycle. Once you download your manual it is yours forever. In addition to the 2011 repair and maintenance manual I have included the largest collection of 2012 Spyder material available anywhere, please read below for whats included. RT Touring Series, NOT RS see the manual above for it BRP has decided not to make a new repair manual for 2012. In addition to the 2011 repair and maintenance manual I have included the largest collection of 2012 Spyder material available anywhere, please read below for whats included. The same one your local dealer uses, just in electronic form. Exploded views with part numbers of EVERY PART. The expanded dealer only fault code chart service bulletin 2014 Owners manuals 2014 Dealer Only color mechanic introduction to the new 1330 3 cylinder power plant with indepth explanations and exploded views of the inner workings of the new engine. We have combined the base manuals with all needed supplemental manuals into one

easy to use manual. As you add more information the content will expand. For best looks try to match the amount of text up with the height of the other containers in the footer. Recent Updates Add a bit of information here on a monthly basis to tell your visitors and search engines which pages youve recently updated, and with what information. Add a bit of information here on a monthly basis to tell your visitors and search engines which pages youve recently updated. ShopManualGuru.com Copyright 2014 ShopManualGuru.com All Rights Reserved.

https://iamluno.com/wp-content/plugins/formcraft/file-upload/server/content/files/1626bc2014dd91---96-civic-manual-window-off-track.pdf

Our passion is distributing CanAm ATV parts, CanAm ATV accessories, CanAm side by side parts, CanAm Side By Side Accessories, CanAm Spyder Parts, Spyder Accessories SkiDoo Snowmobile parts, SkiDoo Snowmobile accessories, SeaDoo Parts, and SeaDoo Accessories at affordable pricing without sacrificing the customer experience. We are an authorized OEM BRP dealership leading the powersports culture with genuine BRP parts, accessories, apparel, and riding gear. Whether you are looking for CanAm Parts, SeaDoo Parts or SkiDoo Parts, we have it all at your available at your fingertips. If offroad is your thing, we carry parts and accessories for all the CanAm models like CanAm Maverick parts, CanAm Outlander parts, CanAm Commander parts, or CanAm Renegade parts. If getting out on the water is what you prefer, we have all the SeaDoo parts you need. We carry parts and accessories for all models like, SeaDoo GTI Parts, SeaDoo GTX Parts, SeaDoo RXT Parts and SeaDoo Spark Parts. Whats that Snow is your thing! We have SkiDoo parts and accessories availabe for shipping to your fornt door. Which ever SkiDoo model you ride, we have. Shop SkiDoo Grand Touring Parts, SkiDoo MXS Parts, SkiDoo Renegade Parts, SkiDoo Summit Parts and SkiDoo Freeride Parts all in one place. Speedy shipping and competitive online prices for your BRP Part products is our business. We have your BRP needs covered at PartsPitStop.com. If you need assistance or have any questions our trained staff is ready to provide topnotch service and professional information. For parts lookup, parts availability, or any other question you may have, we are staffed Monday through Friday 9AM6PM Eastern Standard Time. Visit our Media Page and get connected in our social media communities. Chat Now Call 866.601.3827.

#### annassteen.com/ckfinder/userfiles/files/canon-eos-5d-mark-iii-instruction-manual-pdf

The International Conference on Applied Sciences, Mathematics and Informatics ICASMI is a biennual conference hosted by University of Lampung that brings together academics, scholars and researchers from around the world to meet and exchange the latest ideas and discuss issues concerning all fields of sciences, mathematics, informatics and their application. It also allows representatives of industry, government employers and postgraduate students to have an opportunity to discuss with experts on some issues they concern. Based on the conference theme "Natural Sciences, Mathematics and Informatics in the Industrial Revolution IR 4.0 toward the Sustainable Development Goals SDGs", the objectives of this conference are To understand issues and challenges on both supporting and achieving the SDGs, To bring together Researchers, Scholars and Students in the areas of Mathematics and Sciences and provide a media for the dissemination of original research result, new ideas and practical experiments which concentrate on both theory and practice, To provide opportunities for academics to receive informal indepth feedback through discussion and to enable them to establish contact with other researchers from a range of disciplines and institutions. We invite scholars, experts and professionals from related fields to submit manuscripts to the conference. We also kindly request that you share this call with your colleagues. Suggested topics for discussion include, but are not limited to Biology Botany, Zoology, Ecology, Microbiology, Biotechnology and Applied Biology Physics Instrumentation, Theoretical Physics, Material Physics.Kind regards, Prof. Rudy Situmeang The Conference Chairman Keynote Speakers Prof. Kenji Satou Kanazawa University, Japan Prof. Dr. Antonius Suwanto IPB University, Indonesia Prof. Dr. Hasan Kucukbay Inonu University Porf. Dr. Ismail Bin Mohd AISMM, Malaysia Prof.

Ivandini Tribidasari, A University of Indonesia, Indonesia Prof. John Hendri, Ph.

D University of Lampung, Indonesia Topic of Article Suggested topics for discussion include, but are not limited to Biology Botany, Zoology, Ecology, Microbiology, Biotechnology and Applied Biology Physics Instrumentation, Theoretical Physics, Material Physics. With our new Rotax 600 H.O. ETEC and 1200 4TEC engines, the answer is YES. Our founder, JosephArmand Bombardier, was always looking for new ways to make life better through technology. Thats what led him to create his first snowmobile at age 17 from a Model T and the first massproduced snowmobile, the SkiDoo, 50 years ago. That same spirit of innovation drives us every day to make snowmobiles that make you a better rider. More info at If you have downloaded manuals from other sellers before you know how important manual setup and layout can be. Unfortunately most online sellers have no experience in the repair industry whatsoever and don't understand how to set up a clear and concise easy to use manual. Everyone's time is important, especially at a shop where time is money. Our manuals are used by mechanics worldwide. If you do have a question or concern, please email us using the contact form and we'll do me best to answer promptly. If you get a page greasy or need to print a section for a friend or a customer you have that option also.

http://www.drupalitalia.org/node/67424